

## **SuitCRM Backup Restore Manager**

## **Installation Guide**

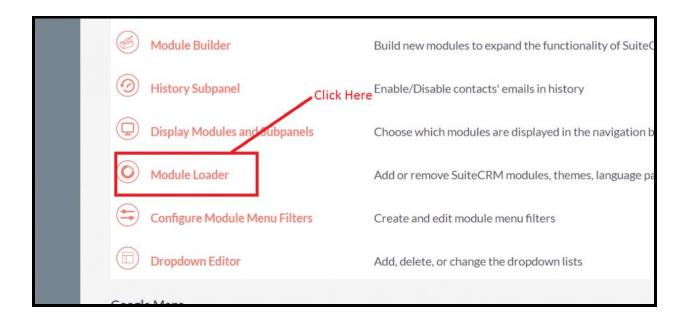
## **Pre-requisites**

Please follow the below steps before installing the <u>SugarCRM / SuiteCRM Backup</u> <u>And Restore Manager</u>.

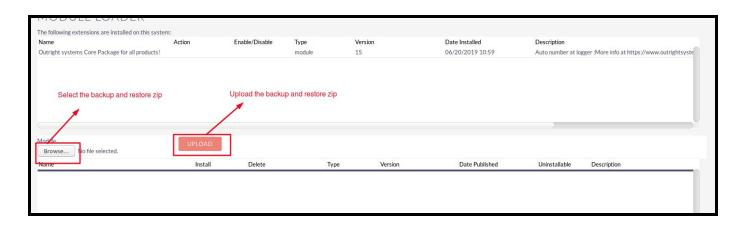
- **1.** Log in as an Administrator.
- **2.** Verify the CRM version should be compatible with the SuiteCRM Backup And Restore Manager.
- **3.** CRM should have the Outright utils file, if not then install the Outright Utils package first then install the Outright Backup And Restore Manager.

## Installation Guide:-

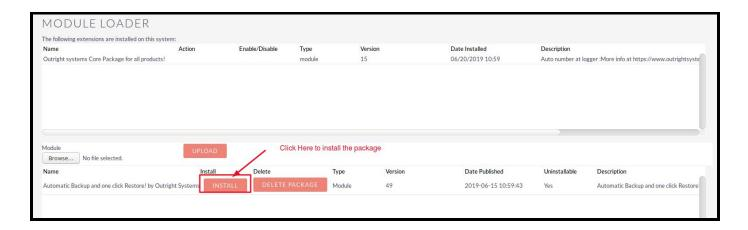
- **1.** Go to the Administration page.
- **2.** Click on "Module Loader" to install the package.



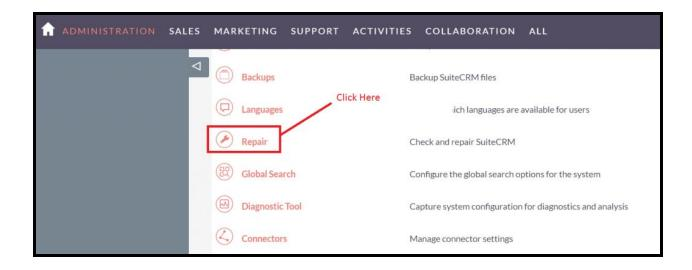
**3.** Click on "Choose File" button and select the Outright Backup And Restore Manager.



4. Click on "Upload" to upload the file in CRM and then click on the Install button.



**5.** Again go to the Administration page and click on repair.



6. Click on "Quick Repair and Rebuild" and click on execute button.