

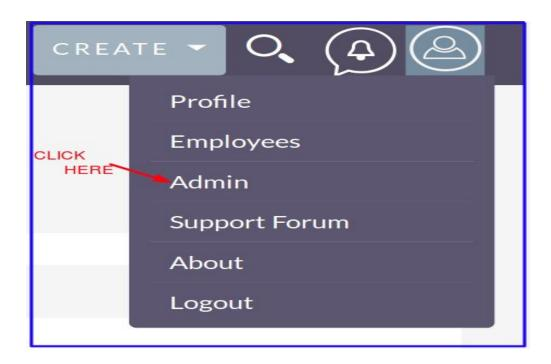
SuiteCRM Drip Campaign

<u>User Guide</u>

<u>Drip Campaign 1</u> Outright

User Guide:-

1. Go to the admin section.



2. Create New Drip.



Drip Campaign 2 Outright

3. Create a new drip step.



4. Create controller for drip manager.

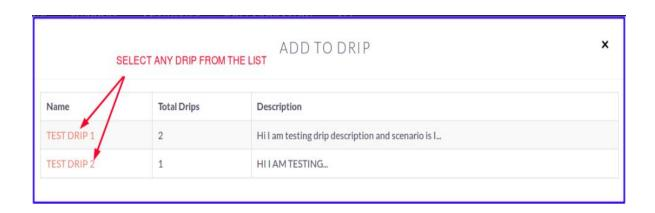


Drip Campaign 3 Outright

5. Click on the **+** Drip option of that Contact / Lead for whom you want to start campaign.

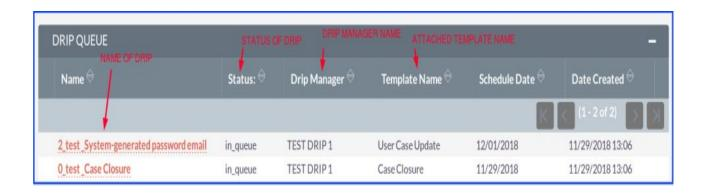


6. After clicking on **+**Drip select the drip from the list.



<u>Drip Campaign 4</u> Outright

7. DRIP QUEUE.



NOTE: If you are using a free plugin and it works for you, please share your feedback and suggestions.

<u>Drip Campaign 5</u> Outright